Thank you for downloading!

I hope you find this resource helpful.

Copyright

- •This document may not be digitally hosted, distributed, or re-sold.
- You can find more Valentine ideas and resources at: http://www.pre-kpages.com/category/valentines-day/

Contact

Vanessa Levin

e-mail: vlevin@pre-kpages.com

Website: http://www.pre-kpages.com

Graphic Credits

Graphics in this document licensed from Krista Wallden. Some fonts licensed from Kimberly Geswein

Follow

I invite you to follow me on: Facebook, Twitter, and Pinterest.

Please subscribe to my blog for free updates, teaching tips and freebies.

pre-kpages.com

Instructions for use

Setting: Teacher directed small Group

Supplies Needed:

- Cardstock
- Scissors
- Laminator and Laminating Film
- Alphabet Conversation Hearts, paper hearts, or letter tiles

Directions:

Print the beginning sound mats on cardstock and laminate for durability.

Cut out the beginning sound mats.

Give one beginning sound mat to each child in your small group.


Place a container of alphabet hearts in the middle of the table.


First, review the pictures on the game mats with your small group to support vocabulary development.


Next, model how to select a heart and match it to the correct picture on the game mat. You may need to model this process several times to ensure success.

Then, invite the children to practice playing the game independently while you observe.

















Resources

If you enjoyed this resource here are some others that might be of interest to you:

Dramatic Play Kits

Teacher Resources

Thematic Math and Literacy Packets



Valentine Heart Beginning Sounds Activity by Vanessa Levin is licensed under a

<u>Creative Commons Attribution 3.0 Unported License.</u>

Permissions beyond the scope of this license may be available at

http://www.pre-kpages.com/about/terms-of-use/.

